

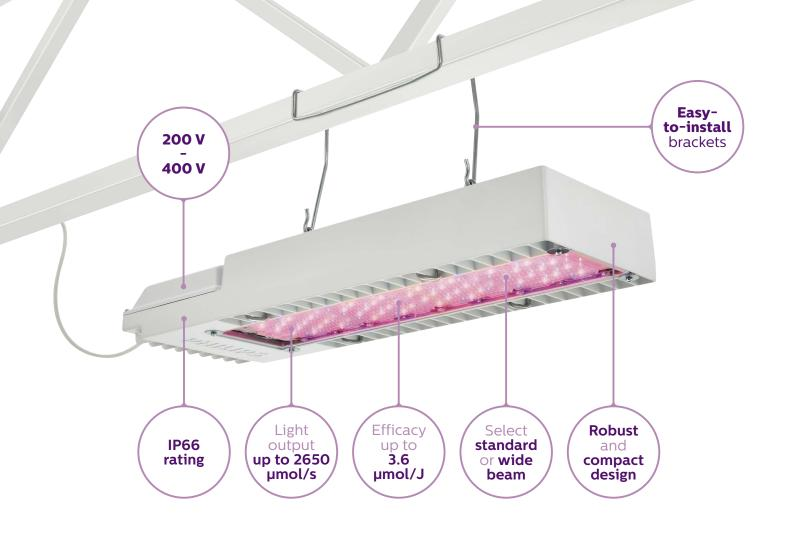
As a grower, you are probably familiar with the benefits of using LED lighting in greenhouses. However, the potentially high upfront investment in LED lighting may have held you back, especially if it meant building a new lighting set-up. That is no longer an issue with the new Philips GreenPower LED toplighting compact. It allows you to easily switch to LED lighting, using either your existing HPS set-up and trellis construction, or building a new installation. The high light output of up to 2650 μ mol/s and high efficacy of up to 3.6 μ mol/J help you effectively optimize crop growth, enhance crop quality and cut operational costs.

The capabilities of the GreenPower LED toplighting compact bring benefits to growers in many different segments:

- Tomatoes, cucumbers, lettuce, strawberries and other fruits and vegetables
- · Roses, chrysanthemums, alstroemeria and other flowers
- · Medicinal cannabis

Key benefits

- Matches key requirements for any new greenhouse or 1-to-1 retrofit LED installation
- Grow lights available for light-loving crops (up to 2650 µmol/s) or low operational costs (efficacy up to 3.6 µmol/J)
- Plug and play design saves time and money on installation
- Wide or standard beam provide optimal light distribution for any crop



More light, less heat, better control

New greenhouse or renovation

For a new greenhouse or renovation situation, there's a whole range of products to choose from. Would you like to go for lowest operational cost (efficacy up to 3.6 µmol/J, an attractive investment, the highest light output (up to 2650 µmol/s) or our all-round solution combining all of these. Find your most suitable option in our selection tool.

1-to-1 retrofit

The new toplighting compact fits seamlessly in existing HPS connections and trellis constructions; even between sprinklers. There are two smart options: either you choose to replace your existing HPS installation with a similar light output and consume 50% less power, or you choose to optimize your CHP and increase your light output up to 2x 1850 μ mol/s. In all cases you can make the easy switch to full LED toplighting or create a hybrid LED and HPS lighting system on your current set-up.

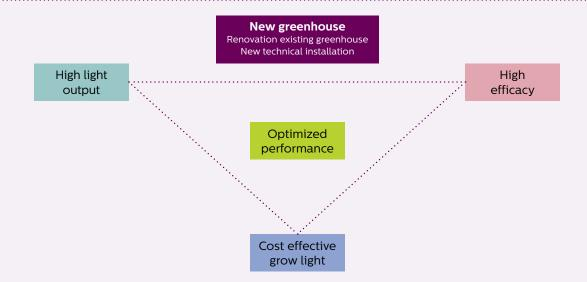
The passively cooled module produces much less radiant heat, putting you in control over your greenhouse climate. The compact, white housing intercepts little sunlight and comes with an IP66 ingress protection rating. On top of all this, the toplighting compact comes in a standard and wide beam,

providing excellent light distribution in most greenhouse configurations, including high wire-crops.

GrowWise Control System enables dimming

The dimmable version of the GreenPower LED toplighting compact can be connected with the GrowWise Control System, allowing growers to dim the lighting to mimic the dusk to dawn interval and enhance results for specific crops. The GrowWise Control System can be used stand-alone or can be controlled via your climate computer.

Selection tool



Optimized performance for optimal combination of cost effectiveness, efficacy and light output

Beam	Voltage			Deep Red/Blue/Low Blue	Deep Red/White/Low Blue	Deep Red/White/Mid Blue	White/Low Blue
	277- 400V	Typical photon flux	µmol/s	2200	2150	2100	1650
Standard	4000	Power consumption (max)	W	645	645	645	645
beam		Efficacy	µmol/J	3.4	3.3	3.3	2.6
	277-	Typical photon flux	µmol/s	2000	1950	1900	
	400V	Power consumption (max)	W	645	645	645	
beam		Efficacy	µmol/J	3.1	3.0	2.9	

High light output for light-loving crops

Beam	Voltage			Deep Red/Blue/Low Blue	Deep Red/White/Low Blue	Deep Red/White/Mid Blue
	400V	Typical photon flux	µmol/s	2650	2600	2550
Standard		Power consumption (max)	W	780	800	780
beam		Efficacy	µmol/J	3.4	3.3	3.3

High efficacy for lowest operational costs

Beam	Voltage			Deep Red/Blue/Low Blue	Deep Red/White/Low Blue	Deep Red/White/Mid Blue	Deep Red/White/Far Red¹
	200- 400V	Typical photon flux	µmol/s	1850	1800	1750	1650
Standard		Power consumption (max)	W	520	520	520	520
beam		Efficacy	µmol/J	3.6	3.5	3.4	3.2

Cost effective grow light for easier financing

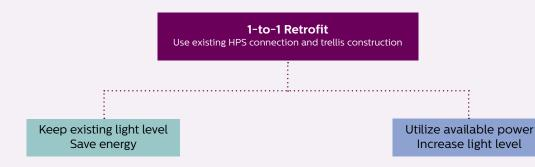
Beam	Voltage			Deep Red/Blue/Low Blue	Deep Red/White/Low Blue	Deep Red/White/Mid Blue
6	277- 400V	Typical photon flux	µmol/s	1800	1800	1800
Standard	4000	Power consumption (max)	W	590	610	620
beam		Efficacy	µmol/J	3.1	3.0	3.0
	277- 400V	Typical photon flux	µmol/s	1800	1800	1800
Wide	4000	Power consumption (max)	W	600	620	630
beam		Efficacy	µmol/J	3.0	2.9	2.9

 $All\ products\ are\ dimmable\ to\ 10\%\ of\ the\ photon\ flux/power\ consumption\ when\ combined\ with\ a\ GrowWise\ Control\ system.$

Selection tool for Roses

Select	Beam	Voltage		/	Deep Red/White/Far Red_4 RSE ¹
	6	400V	Typical photon flux	µmol/s	2250
New greenhouse	Standard		Power consumption (max)	W	710
8.001110030	beam		Efficacy	µmol/J	3.2
Utilize	66	200- 400V	Typical photon flux	µmol/s	2 x 1650
available power	Standard	4000	Power consumption (max)	W	2 x 520
	beam		Efficacy	µmol/J	3.2

Selection tool



Keep existing light level and save energy

Replace	Beam	Voltage			Deep Red/Blue/Low Blue	Deep Red/White/Low Blue	Deep Red/White/Mid Blue
	6	277- 400V	Typical photon flux	µmol/s	1800	1800	1800
	Standard beam	4000	Power consumption (max)	W	590	610	620
HPS			Efficacy	µmol/J	3.1	3.0	3.0
1.000 Watt	8	277- 400V	Typical photon flux	µmol/s	1800	1800	1800
	Wide beam	4000	Power consumption (max)	W	600	620	630
			Efficacy	µmol/J	3.0	2.9	2.9
	6	277- 400V	Typical photon flux	µmol/s	2200	2150	2100
	Standard beam	4000	Power consumption (max)	W	645	645	645
HPS plus 1.000 Watt			Efficacy	µmol/J	3.4	3.3	3.3
	Wide beam	277- 400V	Typical photon flux	µmol/s	2000	1950	1900
		4000	Power consumption (max)	W	645	645	645
			Efficacy	µmol/J	3.1	3.0	2.9

Utilize available power and increase light level

Replace	Beam	Voltage			Deep Red/Blue/Low Blue	Deep Red/White/Low Blue	Deep Red/White/Mid Blue	Deep Red/White/Mid Blue/Far Red¹
	Standard	200- 400V	Typical photon flux	µmol/s	1850	1800	1750	
		400V	Power consumption (max)	W	520	520	520	
	beam		Efficacy	µmol/J	3.6	3.5	3.4	
	Standard beam	277- 400V	Typical photon flux	µmol/s	1800	1800	1800	
HPS 600 Watt		4000	Power consumption (max)	W	590	610	620	
			Efficacy	µmol/J	3.1	3.0	3.0	
	Wide	277- 400V	Typical photon flux	µmol/s	1800	1800		
		4000	Power consumption (max)	W	600	620		
	beam		Efficacy	µmol/J	3.0	2.9		
	66	200- 400V	Typical photon flux	µmol/s	2 x 1850	2 x 1800	2 x 1750	2 x 1650
HPS plus 1.000 Watt	Standard	4000	Power consumption (max)	W	2 x 520	2 x 520	2 x 520	2 x 520
1.000 Watt	beam		Efficacy	µmol/J	3.6	3.5	3.4	3.2

Note: half the power consumption of HPS 1.000 Watt; 2 TLC modules replace one 1.000 Watt HPS grow light All products are dimmable to 10% of the photon flux/power consumption when combined with a GrowWise Control system.

Technical specifications

- Length: 72 cm Width: 24 cm
- Height: 9 cm
- Weight: 10.5 kg (incl. brackets)Power factor: 0,98
- Total Harmonic Distortion: < 15%
- Rated Average Lifetime²: L90: 36.000 hrs
 Ingress protection rating: IP66
- Cooling: Passively cooled
- Approval marks: CE, ENEC, RoHS, UL/CSA, RCM
- · Warranty: 3 years

Notes

- $^{\mbox{\tiny 1}}$ The published value represents the total photon flux from 400-800nm
- ² Lifetime and maintenance values are given at an ambient temperature of 25°C / 77°F. All measured lifetimes are industry standard measurements indicating average length of operation and not a performance claim specific to any individual product.



© 2020 Signify Holding. All rights reserved. The information provided herein is subject to change, without notice. Signify does not give any representation or warranty as to the accuracy or completeness of the information included herein and shall not be liable for any action in reliance thereon. The information presented in this document is not intended as any commercial offer and does not form part of any quotation or contract, unless otherwise agreed by Signify.

Philips and the Philips Shield Emblem are registered trademarks of Koninklijke Philips N.V. All other trademarks are owned by Signify Holding or their respective owners.

For more information about Philips Horticulture LED Solutions visit: www.philips.com/horti

Write us an e-mail: horti.info@signify.com

Or tweet us: @PhilipsHorti